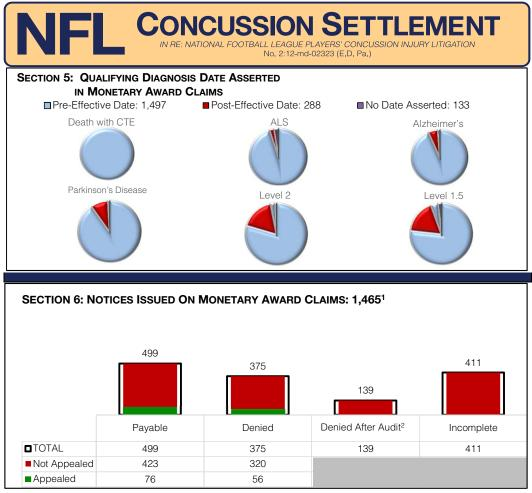
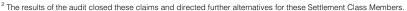
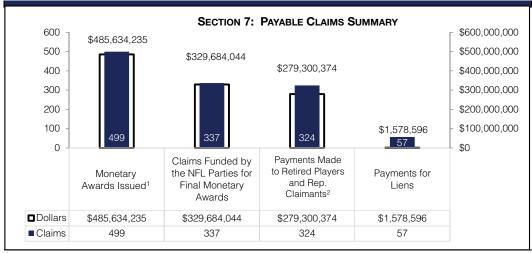


PLC



<sup>1</sup> Section 6 counts all Monetary Award claims that have received a notice after claim processing. Claims receiving multiple notices are counted only once based on the most recent notice issued. The number of appealed notices reflects only claims that have been appealed on the most recent notice issued. For a cumulative total of all appeals, see Section 9.





<sup>1</sup> The dollars and number of claims shown are the number of notices issued before holdbacks for potential Derivative Claimants, common benefit fees, liens and any determinations on appeals.

<sup>2</sup> The dollars reflected here include payments to third-party funders that have accepted rescission of prohibited assignments they had with Settlement Class Members.

© 2018

BrownGreer PLC

#### NFL SETTLEMENT PROGRAM SUMMARY REPORT (As of 7/16/18)

## CONCUSSION SETTLEMENT IN RE: NATIONAL FOOTBALL LEAGUE PLAYERS' CONCUSSION INJURY LITIGATION

No. 2:12-md-02323 (E.D. Pa.)

SE	SECTION 8 STATUS OF MONETARY AWARD CLAIMS										
			CTE	ALS	Alzheimer's Disease	Parkinson's Disease	Level 2	Level 1.5	Unknown Qualifying Diagnosis	Total	%
1.	In Review Pro Administrato	ocess at Claims r	0	0	4	0	5	5	1	15	<1%
2.		sue Tomorrow	0	0	5	1	18	9	3	36	2%
3.	Needs Special Master Statute of Limitations Review		3	7	9	3	1	1	0	24	1%
4.	Last Notice v Claim Packa	vas for Incomplete ge <sup>1</sup>	2	1	24	7	23	39	32	128	7%
5.	Ready for Re	eview by AAP	3	1	57	11	49	57	0	178	9%
6.	Last Notice v	vas Award Notice <sup>2</sup>	2	0	14	7	9	12	0	44	2%
7.	Last Notice v	vas Denial Notice <sup>3</sup>	0	1	12	7	15	45	15	95	5%
8.	On Appeal N	low <sup>4</sup>	0	1	0	0	19	17	1	38	2%
9.	In Audit Inve	-	0	0	6	0	44	58	82	190	10%
10.	Information	ire to Provide	0	0	0	1	39	57	0	97	5%
11.	Parties for Re		0	0	0	0	0	0	0	0	0%
12.	Response fro	lit Report Awaiting om Those Audited	0	0	3	0	82	67	0	152	8%
13.		lit Report with the ers for Review	0	0	35	0	24	63	0	122	6%
14.	Denied After	Audit <sup>6</sup>	0	0	0	0	72	67	0	139	7%
15.	Final Denial		7	1	25	2	47	92	58	232	12%
16.	Withdrawn		0	0	7	1	16	13	4	41	2%
17.	Ready for Ne List	ext Month's Payment	0	0	3	1	1	1	7	13	<1%
18.	On this Mont	h's Payment List	2	1	16	12	9	10	0	50	3%
19.	Paid <sup>7</sup>		63	28	113	60	18	42	0	324	17%
20.		laim Packages ubmitted	82	41	333	113	491	655	203	1,918	100%

1. The Program has issued notices to 1,281 incomplete claim packages, which is 72% of all Level 1.5 and Level 2 claims and 57% of all other claims.

2. For details on all claims receiving an Award Notice and the dollar values assigned, see Sections 7 and 11.

3. For details on all denied claims, including the denial reasons, see Section 10.

4. For details on all appeals filed by Settlement Class Members and the NFL parties, see Section 9.

5. The Program has audited 1,038, or 54%, of all claims, including 373 claims removed from audit and put back into the claims review process, 287 claims currently in Audit Investigation, 274 claims on Adverse Audit Reports with the Parties or Special Masters for Review or awaiting a response from those audited and 139 claims denied after audit.

6. The results of the audit denied these claims and directed further alternatives for these Settlement Class Members.

7. For total dollars paid to or on behalf of these Settlement Class Members, see Part 5 of Section 11.

© 2018 BrownGreer PLC 

#### NFL SETTLEMENT PROGRAM SUMMARY REPORT (As of 7/16/18)

IN RE: NATIONAL FOOTBALL LEAGUE PLAYERS' CONCUSSION INJURY LITIGATION No. 2:12-md-02323 (E.D. Pa.)						
SECTION 9 STATUS OF ALL APPEALS ON MONETARY AWARD CLAIMS						
	Status <sup>1</sup>	Appealed by Class Member	Appealed by NFL Parties	Total		
Α.	Payable Claims	12	80	92		
1.	Appeal Filed and in Preliminary Steps	0	0	0		
2.	Appellee's Opposition Memo Not Received	1	8	9		
3.	Appellee's Opposition Memo Received	1	8	9		
4.	Remanded to Claims Administrator	2	2	4		
5.	With Special Masters for Decision	1	21	22		
6.	Result Upheld on Appeal	5	26	31		
7.	Result Overturned on Appeal	1	3	4		
8.	Closed or Withdrawn <sup>2</sup>	1	12	13		
В.	Denied Claims	81	0	81		
1.	Appeal Filed and in Preliminary Steps	0	0	0		
2.	Appellee's Opposition Memo Not Received	7	0	7		
3.	Appellee's Opposition Memo Received	6	0	6		
4.	Remanded to Claims Administrator	42	0	42		
5.	With Special Masters for Decision	4	0	4		
6.	Result Upheld on Appeal	17	0	17		
7.	Result Overturned on Appeal	0	0	0		
8.	Closed or Withdrawn <sup>2</sup>	5	0	5		
C.	TOTAL APPEALS	93	80	173		

**CONCUSSION SETTLEMENT** 

<sup>1</sup> Co-Lead Class Counsel has filed statements in 22 of the Appeals across multiple statuses in the Appeals Process.

2 These are appeals we are no longer processing because (1) the appealing party withdrew or (2) it was closed after being in audit.

© 2018 BrownGreer PLC

### NFL SETTLEMENT PROGRAM SUMMARY REPORT (As of 7/16/18)

4



No. 2:12-md-02323 (	E.D. Pa.)

_	ION 10 REASONS IN NOTICES OF DENIAL ISSUED ON MONETARY AV	
	Reason Claim Denied	Notices
1.	Death with CTE Claims	7
	(a) Death Occurred After Final Approval	3
	(b) Death Occurred Before 7/7/14 but Qualifying Diagnosis Was After Final Approval	1
	(c) Death Between 7/7/14 & 4/22/15; Qualifying Diagnosis was greater than 270 Days From Death	1
	(e) Appeals Advisory Panel Denial - Diagnosis Made by Inappropriate Physician	0
	(f) Appeals Advisory Panel Denial - Not Death with CTE	0
	(g) Complete Claim Package Never Provided by Class Member	2
2.	ALS Claims	2
	Complete Claim Package Never Provided by Class Member	1
3.	Alzheimer's Disease Claims	40
	(a) Appeals Advisory Panel Denial - Diagnosis Made by Inappropriate Physician	8
	(b) Appeals Advisory Panel Denial - Not Alzheimer's Disease	21
	(c) Physician Not Qualified to Sign Diagnosis Physician Certification Form	1
	(d) Complete Claim Package Never Provided by Class Member	5
4.	Parkinson's Disease Claims	9
	(a) Appeals Advisory Panel Denial - Diagnosis Made by Inappropriate Physician	3
	(b) Appeals Advisory Panel Denial - Not Parkinson's Disease	1
	(c) Complete Claim Package Never Provided by Class Member	0
5.	Level 2 Claims	77
	(a) Appeals Advisory Panel Denial - Diagnosis Made by Inappropriate Physician	7
	(b) Appeals Advisory Panel Denial - Not Level 2	40
	(c) Physician Not Qualified to Sign Diagnosis Physician Certification Form	17
	(d) Complete Claim Package Never Provided by Class Member	5
6.	Level 1.5 Claims	166
	(a) Appeals Advisory Panel Denial - Diagnsosis Made by Inappropriate Physician	15
	(b) Appeals Advisory Panel Denial - Not Level 1.5	99
	(c) Physician Not Qualified to Sign Diagnosis Physician Certification Form	12
	(d) Complete Claim Package Never Provided by Class Member	15
7.	Unconfirmed Qualifying Diagnosis - Complete Claim Package Not Provided	74
8.	TOTAL DENIAL REASONS PROVIDED ON NOTICES	317
	TOTAL NUMBER OF SETTLEMENT CLASS MEMBERS RECEIVING A DENIAL	375



# NFL CONCUSSION SETTLEMENT IN RE: NATIONAL FOOTBALL LEAGUE PLAYERS' CONCUSSION INJURY LITIGATION No. 2:12-md-02323 (E.D. Pa.)

SE	CTION 11 MONETARY AWARD P	AYMENTS	
	Status by Confirmed Qualifying Diagnosis	Number	Amount
1.	Notices of Monetary Award (Dollars Shown are Before Holdbacks)	499	\$485,634,235
	(a) Death with CTE	67	\$83,724,595
	(b) ALS	30	\$86,220,000
	(c) Alzheimer's Disease	149	\$76,870,036
	(d) Parkinson's Disease	80	\$59,492,486
	(e) Level 2.0 Neurocognitive Impairment	70	\$107,978,754
	(f) Level 1.5 Neurocognitive Impairment	103	\$71,348,364
2.	Not Ready to be Included on the Next Monthly Payment List; or a Claim Hold is in Place (Dollars Shown are Before Holdbacks)	121	\$166,840,455
	(a) Death with CTE	2	\$10,021,547
	(b) ALS	1	\$11,990,635
	(c) Alzheimer's Disease	18	\$13,722,271
	(d) Parkinson's Disease	7	\$7,016,208
	(e) Level 2.0 Neurocognitive Impairment	42	\$82,055,383
	(f) Level 1.5 Neurocognitive Impairment	51	\$42,034,411
3.	Ready to be Included on the Next Monthly Payment List (Dollars Shown are Before Holdbacks)	4	\$1,063,978
	(a) Death with CTE	0	\$0
	(b) ALS	0	\$0
	(c) Alzheimer's Disease	2	\$438,901
	(d) Parkinson's Disease	1	\$574,042
	(e) Level 2.0 Neurocognitive Impairment	1	\$51,035
	(f) Level 1.5 Neurocognitive Impairment	0	\$0
4.	Claims in the Payment Process (Dollars Shown are After Holdbacks)	50	\$36,850,833
	(a) Death with CTE	2	\$360,205
	(b) ALS	1	\$380,000
	(c) Alzheimer's Disease	16	\$5,658,589
	(d) Parkinson's Disease	12	\$14,911,257
	(e) Level 2.0 Neurocognitive Impairment	9	\$10,809,051
	(f) Level 1.5 Neurocognitive Impairment	10	\$4,731,731
5.	Paid Claims/Paid to or on Behalf of Class Members or to Lien Holders	380	\$281,347,365
	(a) Death with CTE	63	\$73,342,844
	(b) ALS	28	\$73,849,365
	(c) Alzheimer's Disease	113	\$57,050,275
	(d) Parkinson's Disease	60	\$36,990,979
	(e) Level 2.0 Neurocognitive Impairment	18	\$15,063,285
	(f) Level 1.5 Neurocognitive Impairment	42	\$24,582,222
	(g) Derivative Claimants	56	\$468,395